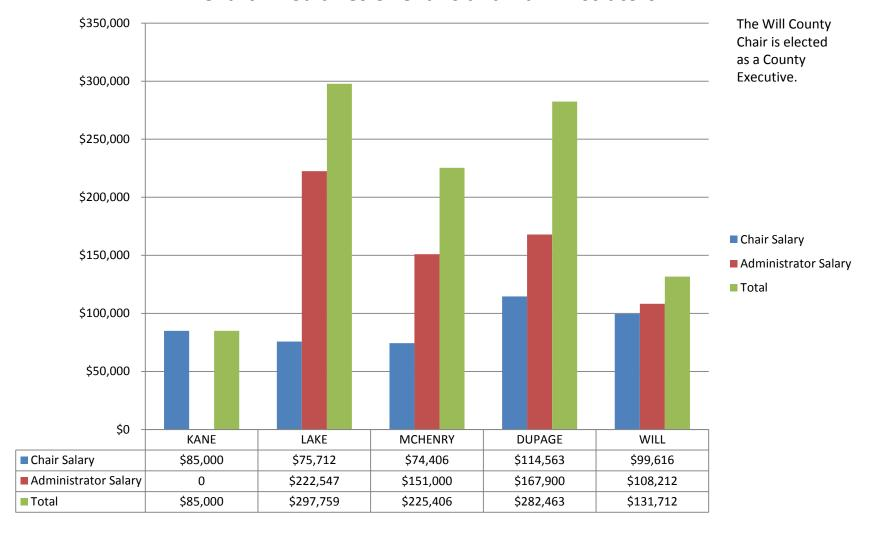
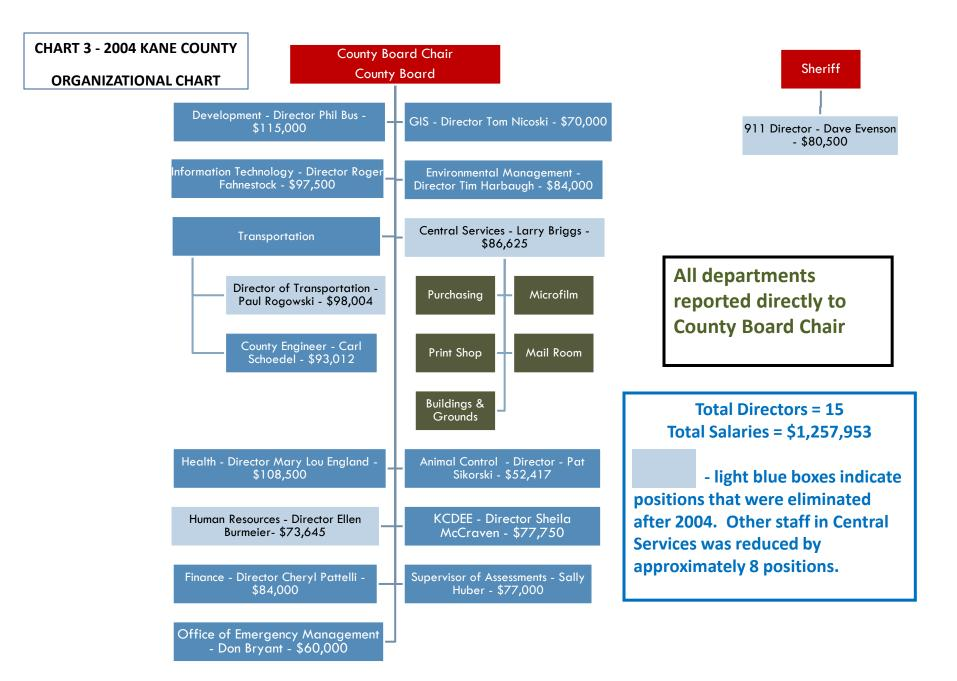
# KANE COUNTY DEPARTMENTAL ORGANIZATION AND MANAGEMENT STRUCTURE REPORT

**Chart 2 - Salaries of Chairs and Administrators** 





### CHART 4 - 2010 KANE COUNTY ORGANIZATIONAL CHART

County Board Chair
County Board

**Finance Division** 

Purchasing Division\*

Finance

Executive Director Cheryl Pattelli

\$126,910

6 staff

Health

Executive Director Paul Kuehnert

\$131,325

223 staff

Animal Control Division\*
Office of Community Health
Resources
Division of Disease Prevention
Division of Health Promotion
Office of Emergency Management\*

**GIS Division\*** 

Administration & Finance Division
Operations & MIS Division
Network & Telephone Division
Applications Division
Systems Division
Public Safety Systems Division\*
Print Shop\*

Microfilm\*

Information Technology
Executive Director Roger
Fahnestock
\$132,828

44 staff

**Human Resources Division\*** 

KCDEE Payroll\* Veterans Assistance - limited support Human Resources Management
Executive Director Sheila
McCraven
\$119,138
41 staff

KaneComm
Director Jennifer Baustian
\$93,000
24 staff

Development & Transportation
Executive Director – Vacant
Prior Salary - \$153,181

154 staff

Supervisor of Assessments

Mark Armstrong

\$108,150

35 staff

<u>Facilities, Subdivision &</u> Environmental Mgmt Division\*

Office of Community Reinvestment\*

Mail Room
Environmental Management
Facilities
Water Resources
Subdivisions

**Transportation Division\*** 

#### **Development**

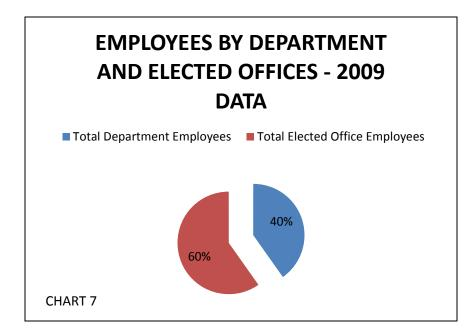
Economic Development
Planning & Special Projects
Building & Zoning
Administrative Services

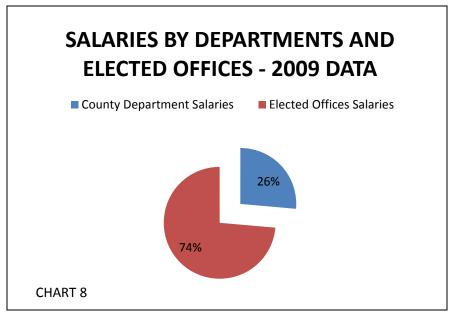
Total Directors = 7

Total Director Salaries = \$864,532\*

\*includes prior salary of Executive Director of Development and Transportation which is now vacant to indicate salaries as if all positions were filled. Without this salary, the total is \$711,351.

\* - indicates new division added under this executive direction position





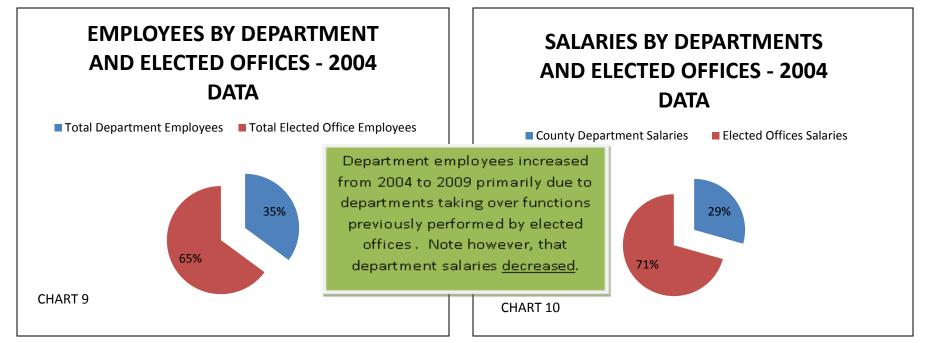


TABLE 11 – COUNTY FUNCTIONS BY DEPARTMENTS (functions may be performed by other counties but are not separate departments with designated staff or are handled by other officials)	County Administration	Water Resources Public Works	Emergency Management	GIS	Veterans Commission	Health Facility	911
KANE	0	X	X	X	X	0	X
LAKE	X	X	0	0	0	0	0
MCHENRY	X	0	Х	Х	0	Х	0
WILL	Х	0	Х	Х	Х	Х	X
DUPAGE	Х	X	Х	0	0	Х	0
	X	X	0	0	0	0	0

Table 17 - Population

Ranking - High to Low	Population
DUPAGE	904,161
LAKE	712,453
WILL	668,217
KANE	511,892
MCHENRY	318,641
KENDALL	103,468

Table 18 – Total Employees

Ranking -	Employees	Additional county functions not provided in Kane County	Total
High to Low			
LAKE	2,404	Nursing Homes & Health Care Facilities (+238 employees)	2,642
DUPAGE	2,378	Nursing Homes & Health Care Facilities (+123 employees)	2,501
WILL	1,907	Nursing Homes & Health Care Facilities (+271 employees)	2,178
MCHENRY	1,460	Nursing Homes & Health Care Facilities (+106 employees)	1,566
KANE	1,242		1,242
KENDALL	357		357

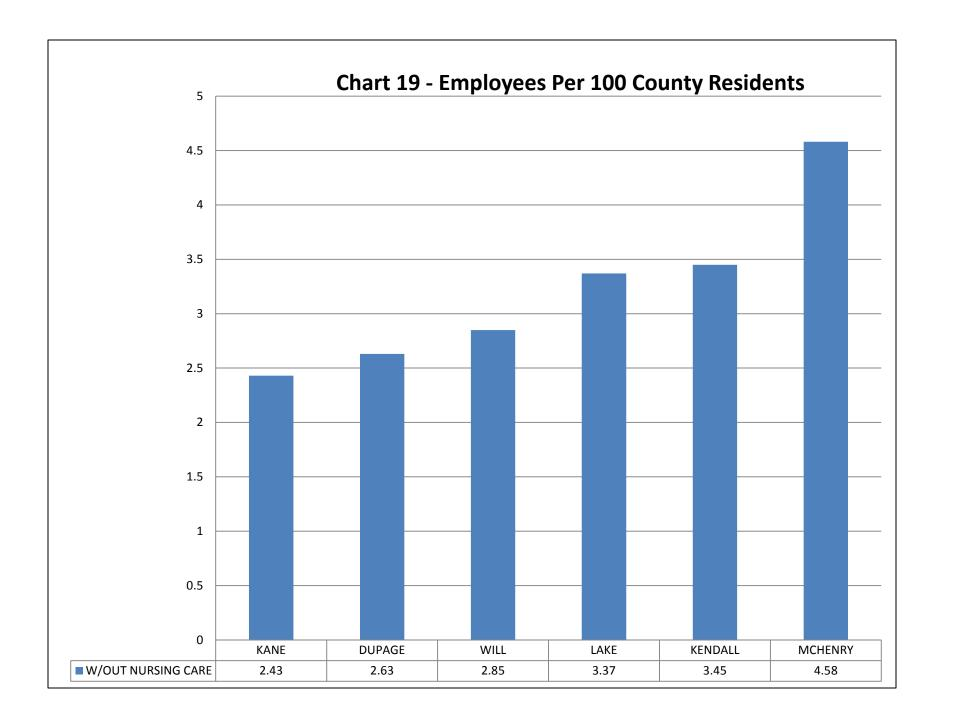
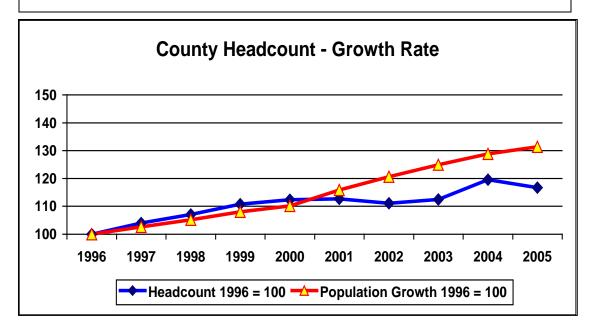


TABLE 20 - TOTAL EMPLOYEE COUNT (includes departments and elected offices)

2004	2008	2010
1660	1572	1242

**GRAPH 21 - KANE COUNTY 2006 STRATEGIC PLAN** 



## TABLE 22 - KANE COUNTY BUDGET

	2005	2008	2010
TOTAL	\$154,852,352	\$274,844,741	\$168,545,128
GENERAL FUND	\$70,594,683	\$81,107,590	\$72,046,690

#### **BUDGET COMPARISONS**

TABLE 23 - COUNTY BUDGETS	2009 Budget -	2009 Budget - Special	Total 2009 Budget	
Capital costs are included for	General Fund	Revenue Funds	- All funds	
each county so that budget				
comparisons were comparable				
KENDALL	\$22,936,016	\$58,450,759	\$81,386,775	
WILL	\$172,159,422	\$50,856,659	\$223,016,081	
KANE	\$74,583,040	\$167,456,196	\$242,039,236	
MCHENRY	\$81,238,218	\$162,075,357	\$243,313,575	
LAKE	\$315,805,577	\$62,984,806	\$378,790,383	
DUPAGE	\$175,661,353	\$255,016,732	\$430,678,085	

Chart 24 - Total Operating and Capital Cost Budget per County Resident - 2009

